

## Article

# Effect of Nano-Zirconia Addition on Mechanical Properties of Metakaolin-Based Geopolymer

Muhammad Saukani<sup>1</sup>, Ayu Novia Lisdawati<sup>2</sup>, Heri Irawan<sup>3</sup>, Rendy Muhamad Iqbal<sup>4</sup>, Dwi Marta Nurjaya<sup>5</sup> and So-tya Astutiningsih<sup>6,\*</sup>

<sup>1</sup> Departement of Mechanical Engineering, Faculty of Engineering, Universitas Islam Kalimantan Muhammad Arsyad Al Banjari, Banjarmasin 70123, Indonesia, [saukani@uniska-bjm.ac.id](mailto:saukani@uniska-bjm.ac.id)

<sup>2</sup> Departement of Electrical Engineering, Faculty of Engineering, Universitas Islam Kalimantan Muhammad Arsyad Al Banjari, Banjarmasin 70123, Indonesia, [ayunovialisdawati@uniska-bjm.ac.id](mailto:ayunovialisdawati@uniska-bjm.ac.id)

<sup>3</sup> Departement of Mechanical Engineering, Faculty of Engineering, Universitas Islam Kalimantan Muhammad Arsyad Al Banjari, Banjarmasin 70123, Indonesia, [heri.irawan.up@gmail.com](mailto:heri.irawan.up@gmail.com)

<sup>4</sup> Department of Chemistry, Faculty of Mathematic and Natural Science, Universitas Palangka Raya, Kampus UPR Tunjung Nyaho, Palangka Raya 73111, Indonesia ; [iqbal.rm@mipa.upr.ac.id](mailto:iqbal.rm@mipa.upr.ac.id)

<sup>6</sup> Department of Metalurgical and Materials Engineering, Faculty of Engineering, Universitas Indonesia, Depok 16424, Indonesia ; [jaya@metal.ui.ac.id](mailto:jaya@metal.ui.ac.id)

<sup>7</sup> Department of Metalurgical and Materials Engineering, Faculty of Engineering, Universitas Indonesia, Depok 16424, Indonesia ; [sotya.astutiningsih@ui.ac.id](mailto:sotya.astutiningsih@ui.ac.id)

\* Correspondence: [sotya.astutiningsih@ui.ac.id](mailto:sotya.astutiningsih@ui.ac.id);

**Abstract:** Geopolymer is an emerging material alternative to Portland cement and has potential as a refractory material. Adding filler in geopolymer material is a strategy to increase the advantages of its physical and mechanical properties. It has been previously reported that adding nanoparticles can increase the compressive strength value, but there is no reported interaction between nanoparticles and geopolymer during the geopolymerization process. This study aims to study the effect of adding nano-zirconia fillers on the physical and mechanical changes of metakaolin-based geopolymers with nano-zirconia fillers. The geopolymer samples were made with 100 g of metakaolin as the base material and nano-zirconia in amount of 2 gr, 5 gr, 10 gr, and 15 gr. Further characterization was carried out by XRD, FTIR, and SEM-EDX. This study showed that the compressive strength of the MZr05 sample increased significantly by 58.7% compared to the control sample. The test results of the structure and functional groups did not lead to any new compounds formed in the geopolymerization reaction. Therefore, the interaction of metakaolin geopolymer with nano-zirconia only creates an interfacial bonding.

**Keywords:** Compressive strength; metakaolin; nanomaterial; refractory; zirconia

## 1. Introduction

Geopolymer is one of the materials that has become the center of attention for researchers because it has many advantages in terms of physical, mechanical, and thermal properties. The compressive strength of geopolymers is superior than portland cement, even when heat treated above 400°C [1]. The reaction involves the chemical reaction of various aluminosilicate oxides (in this case,  $\text{Al}^{3+}$  with IV-fold coordination) with silicate solutions under high alkaline conditions. It produces Si-O-Al-O (silicon-oxo-aluminate) polymeric bonds [2,3]. Classified as inorganic polymers, geopolymers based on the silica/alumina ratio are classified into three groups, namely  $\text{SiO}_2/\text{Al}_2\text{O}_3 = 2$ , poly(sialate) ( $-\text{Si}-\text{O}-\text{Al}-\text{O}-$ ),  $\text{SiO}_2/\text{Al}_2\text{O}_3 = 4$ , poly(sialate-siloxo) ( $-\text{Si}-\text{O}-\text{Al}-\text{O}-\text{Si}-\text{O}-$ ),  $\text{SiO}_2/\text{Al}_2\text{O}_3 = 6$ , poly(sialate-disiloxo) ( $-\text{Si}-\text{O}-\text{Al}-\text{O}-\text{Si}-\text{O}-\text{Si}-\text{O}-$ ) [4]. This material consists of an amorphous network of  $\text{AlO}_4$  and  $\text{SiO}_4$  tetrahedra connected by oxygen sharing. The presence of positive ions, such as  $\text{Na}^+$ ,  $\text{K}^+$ ,  $\text{Li}^+$ , and  $\text{Ca}^{2+}$ , is required to balance the negative charge of the IV-fold coordination of  $\text{Al}^{3+}$  with oxygen [5].

The properties of geopolymer depend on the properties of the precursor. These properties include fineness, particle distribution, chemical composition, and reactive content of the geopolymer precursor. The aluminosilicate sources as basic materials used are metakaolin, coal fly ash, and blast furnace slag [6–9]. The coal fly ash and blast furnace slag are cheap and abundant industrial wastes, but they have varying chemical and physical properties. Mainly they are used for substitution of ordinary Portland cement. In contrast to kaolin, which has consistent chemical properties and composition, it requires a dihydroxylation/amorphization process to activate its pozzolanic properties by forming kaolin [10]. The required calcination temperature varies between 650–850°C with a holding time of 2–6 hours [10–12].

Metakaolin-based geopolymer has the potential to be applied for encapsulation/immobilization of nuclear waste [13], bacterial-based self-healing [14], fast hardening after being given an activator, and reliable mechanical properties at room temperature [15–17]. However, metakaolin-based geopolymers have poor performance for high-temperature applications [6]. Therefore, it is necessary to add additives for modification to improve one or more geopolymer properties through chemical reactions and physical changes [18]. The additives can be organic or inorganic materials, solid or liquid, micro or nanoparticles, or fibers. It has been reported that several inorganic materials used as fillers to improve geopolymer performance include graphite, micro silica, nano silica, micro TiO<sub>2</sub>, nano TiO<sub>2</sub>, zircon, and micro zirconia [16,19–21].

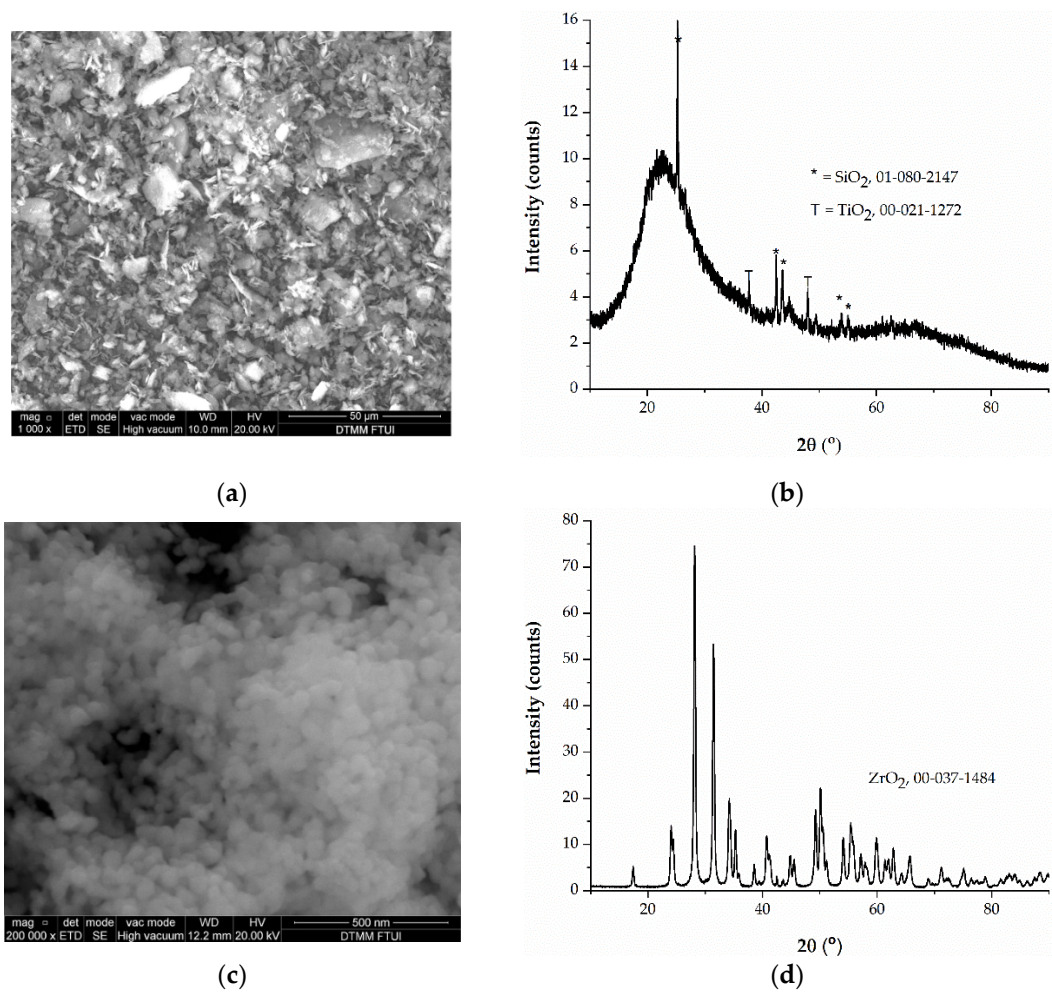
Zirconia is an oxide material with high density and hardness, high thermal stability, high toughness, inertness, and anti-corrosion, so it is widely applied for structural and functional purposes [18,22]. This material is rarely found as ZrO<sub>2</sub> but naturally exists as Zircon (ZrSiO<sub>4</sub>), better known as zircon sand. ZrSiO<sub>4</sub> can be processed into micro zircon, nano-zircon, silica, micro zirconia, and nano-zirconia [18,22–24].

The addition of zircon as a metakaolin-based geopolymer filler was reported to increase the compressive strength value by 23% [18]. Micro zirconia, as much as 3% as filler in fly ash-based geopolymer, increases compressive strength by 31% [23]. So far, the effect of nano-zirconia on the physical, chemical, and mechanical properties of geopolymer has not been reported. The addition of nanomaterials can produce ductile geopolymers with high compressive and tensile strengths [19]. It is because of the surface area to volume ratio of nanomaterial bulk material that will have different properties from its bulk state. Therefore, this paper assesses the effect of adding nano-zirconia fillers to change in physical and mechanical properties of metakaolin-based geopolymer.

## 2. Materials and Methods

### 2.1. Materials

Commercial metakaolin (Metastar 501) was purchased from IMERYS, the UK, with the mean particle size of 3 µm and the content of SiO<sub>2</sub> and Al<sub>2</sub>O<sub>3</sub> is 56.0% and 38.1%, respectively [15], the microstructure and XRD pattern of which showed in **Figure 1(a)** and **1(b)** with 12.93% degree of crystallinity (degree of crystallinity determined by equation 3). The moisture of metakaolin was reduced at 60°C for 24 hours. Nano-zirconia as filler was purchased from Hebei Souyi New Material Technology Co. Ltd, China, with an average particle size of 97 nm, the density of 5.88 gr/cm<sup>3</sup>, the microstructure and XRD pattern shown in **Figures 1(c)** and **(d)**. Sodium hydroxide pellets and sodium silicate solution were purchased from Merck, Germany, and Brataco Chemical Supply, Indonesia.



**Figure 1.** The microstructure and diffractogram of raw material (a) microstructure of metakaolin, (b) The diffractogram of metakaolin (\* = SiO<sub>2</sub>, T=TiO<sub>2</sub>), (c) the microstructure of nano-zirconia, (d) diffractogram of zirconia.

2.2. Methods

2.2.1 Specimen preparation

Design and sample preparation for geopolymer were similar to the previously reported by Zawrah et al. (2018) [18], with modifications on the molar ratio of Si/Al is 3.5, while Na<sub>2</sub>O/SiO<sub>2</sub> and H<sub>2</sub>O/SiO<sub>2</sub> ratios are as shown in **Table 1**. Geopolymer paste is differentiated in two categories: control and treated samples. The control sample is a sample with 100 g metakaolin as the precursor, while other samples are metakaolin with nano-zirconia addition (2g (MZr02), 5g (MZr05), 10g (MZr10), and 15g (MZr15)).

Initially, metakaolin and nano-zirconia are mixed with a stand mixer for 3 hours. The alkali solution is prepared by mixing 5M NaOH with NaSiO<sub>4</sub>. The amount of Na<sub>2</sub>SiO<sub>4</sub> considered to get the molar ratio Si/Al on geopolymer paste is 3.5. The mixed material was then slowly added alkali solution to form the homogeneity of geopolymer pastes. The paste was molded in a mortar mold with a volume of 5 × 5 × 5 cm<sup>3</sup>, then vibrated for 5 minutes, and the surface was covered with acrylic to decrease evaporation which caused the water loss. After 24 hours at room temperature, samples were removed from the mold, kept at 80°C for 24 hours, and cured at room temperature for 28 days. Finally, the samples were heated at 100°C for 24 hours to stop the geopolymerization reaction.

**Table 1.** Mix design of geopolymer pastes.

Sample	Metakaolin, g	Nano-zirconia, g	Na <sub>2</sub> O/SiO <sub>2</sub>	H <sub>2</sub> O/Na <sub>2</sub> O
--------	---------------	------------------	------------------------------------	------------------------------------

Control	100	0	0.351	8.933
MZr02	100	2	0.354	9.269
MZr05	100	5	0.359	9.759
MZr10	100	10	0.367	10.538
MZr15	100	15	0.375	11.274

### 2.2.2 Testing and Analysis Method

The functional group of geopolymer was recorded by FTIR spectrometer (Bruker Alpha II). The phase content and degree of crystallinity for raw material and geopolymer samples characterized by Bruker X-ray diffractometer (D8 Advanced ECO) using CuK $\alpha$ 1 wavelength (1.54056 Å), 2 $\theta$  range from 10° - 90° and interval step 0.0195°. The microstructure and mapping element of geopolymer samples were characterized by SEM-EDX (JOEL JSM-6390A). The compressive strength of specimens with a curing age of 28 days was evaluated by Universal Testing Machine according to ASTM C109.

The bulk density ( $B$ , g/cm<sup>3</sup>) and apparent porosity ( $P$ , %) of geopolymer were calculated according ASTM C20-00 (2010) by equations (1) and (2) [25]. All data for compressive strength, porosity, and density from three sample experiments ( $n = 3$ ) were represented as mean value and standard deviation. The relationship of nano-zirconia addition to compressive strength was identified by variance (ANOVA) using GraphPad Prism 9, and a  $P$  value less than 0.05 were considered statistically significant. Quantitative analysis of XRD data used X'Pert HighScore Plus, which equipped PDF2 data.

$$B = \frac{D}{W - S} \quad (1)$$

$$P = \frac{W - D}{W - S} \times 100 \quad (2)$$

Where  $D$  is the samples' dry weight,  $S$  is the suspended weight, and  $W$  is the saturated weight.

$$\text{Crystallinity} = \frac{\text{Area of Crystalline Peaks}}{\text{Area of all peaks (Crystalline + Amorphous)}} \times 100 \quad (3)$$

## 3. Results and Discussion

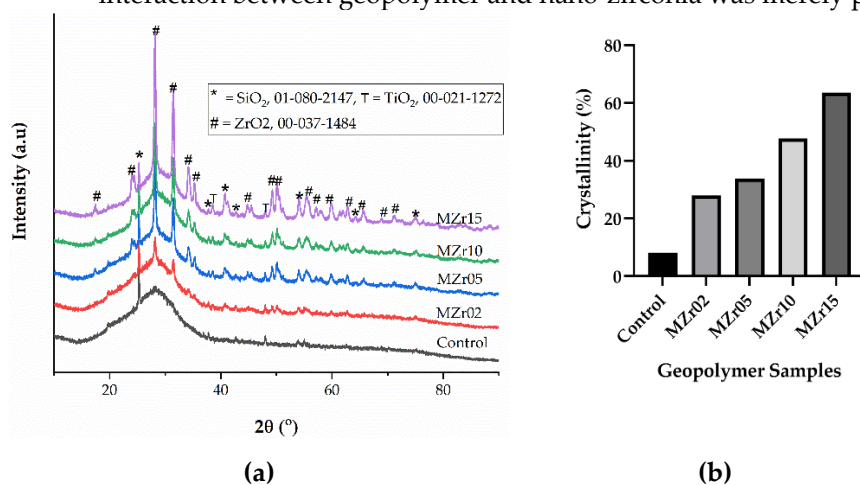
Nanomaterials have different properties than their bulk counterparts, more chemically reactive owing to the large surface area to volume ratio. It has been reported that adding 3% nano-zirconia in castable refractories has increased flexural strength by up to 50% [26]. For this reason, the effect of nano-zirconia with 2g, 5g, 10g, and 15g for every 100g of metakaolin in an alkaline environment to form geopolymers was studied.

The effect of nano-zirconia addition of metakaolin geopolymer to phase development and degree of crystallinity was observed using XRD. **Figure 2(a)** shows diffractograms of samples with and without nano-zirconia addition. The control sample shows the crystalline phases of SiO<sub>2</sub> and TiO<sub>2</sub> with PDF numbers 01-080-2147 and 00-021-1272, respectively. The metakaolin used as the base material has a crystallinity value of 12.93%, while after being mixed with alkali solution, the effect of hump was observed between the angles of 20° and 40° 2 $\theta$ , and the degree of crystallinity decreased to 8.06%. This phenomena indicated that the presence of an amorphous silica phase due to geopolymerization reaction [27].

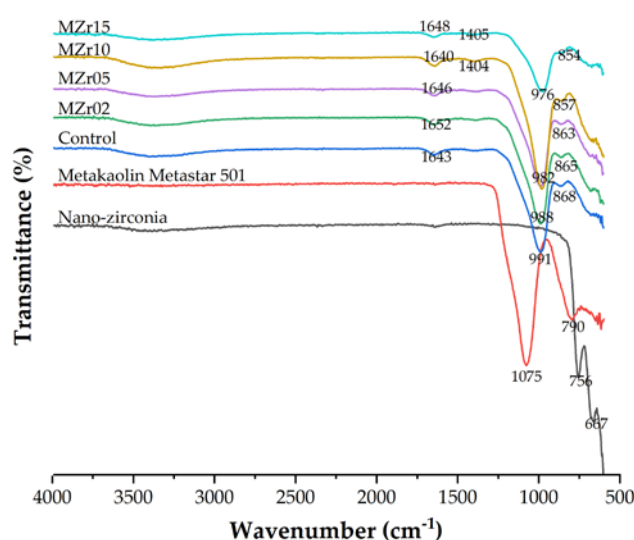
After adding nano-zirconia, only ZrO<sub>2</sub> with PDF number 00-037-1484 was detected as a new phase and the degree of crystallinity was increasing (**Figure 2(b)**). The qualitative analysis of the crystalline phase did not show any compound formed other than SiO<sub>2</sub>, TiO<sub>2</sub>, and ZrO<sub>2</sub>. This indicates that the nano-zirconia, although it has a larger surface area



to volume ratio than micro zirconia, does not show chemically different effects. Thus, the interaction between geopolymer and nano-zirconia was merely physical.



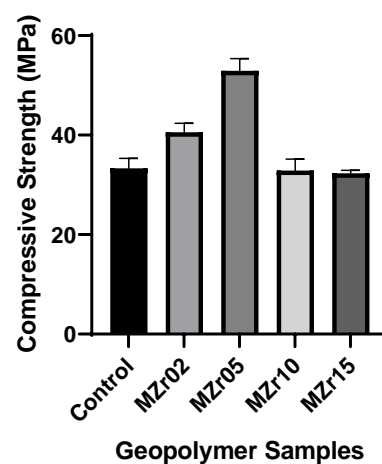
**Figure 2.** The XRD pattern of geopolymer samples with and without nano-zirconia addition (\* = SiO<sub>2</sub>, T = TiO<sub>2</sub>, and # = ZrO<sub>2</sub>).



**Figure 3.** The FTIR spectra of starting materials and geopolymer samples.

The spectra of FTIR are shown in **Figure 3**. The starting material, metakaolin spectra transmittance on wavenumber 1075 cm<sup>-1</sup> and 790 cm<sup>-1</sup> refer to asymmetric stretching vibration Al-O-Si of metakaolin and octahedral O-Al-OH functional groups [11,28], whereas the transmittance of zirconia in wavelength 756 cm<sup>-1</sup> and 667 cm<sup>-1</sup> are characteristic of monoclinic zirconia band [29]. The geopolymer samples showed similar spectra and the vibration around 976 – 991 cm<sup>-1</sup>, representing Al-O-Si vibration. The shift of Al-O-Si vibration is owing to the amorphous formation from aluminosilicate gel [28]. The appearance of this vibration exhibits that the geopolymer network was successfully formed. Another vibration on 1650 cm<sup>-1</sup> represents H-O-H, it might be formed during the geopolymerisation process due to the replacement position of counter ion from the source of base activator into geopolymer network, the H<sub>2</sub>O molecule only adsorbs as physical adsorption on the surface of geopolymer, it cannot form the chemical bond with the geo-polymer network. The vibration of Zr-O appears at around 690-700 cm<sup>-1</sup>, there is no vibration which represents the formation of Zr-O-Si or Zr-O-Al in these spectra. Based on data, it can be suggested that there is no chemical interaction between ZrO<sub>2</sub> and geopolymer network. It might be concluded that the formation of composite can be strengthen the physical properties of geopolymer.

The compressive strength of geopolymer was tested at the optimum strength development at the curing age of 28 days at room temperature, which is same as for Ordinary Portland Cement-based material [7,14,17,30–33]. The same reference is applied to geopolymer composites [18,34,35]. **Figure 4** shows the average compressive strength as an additional function of nano-zirconia with a molar Si/Al ratio of 3.5. The sample without adding nano-zirconia was used as a control sample compared to the effect of adding nano-zirconia to the compressive strength value. The control sample shows a compressive strength value of 33 MPa. Using the same metakaolin but different formulations of alkali activator resulted in different compressive strength values. Alkali activator with NaOH and water glass ratio 1:2 on metakaolin Metastar 501 only produces a compressive strength of 22.14 MPa [31]. The Si/Al molar ratio also influences compressive strength; it was reported that the Si/Al molar ratio of 2.2 resulted in a compressive strength value of 23 MPa [36].




**Figure 4.** Compressive strength of geopolymer samples.

MZr02, MZr05, MZr10, and MZr15 showed compressive strength values of 40.59 MPa, 52.94 MPa, 32.89 MPa, and 32.33 MPa, respectively. The MZr05 sample showed a significant increase in compressive strength compared to the control sample, 58.75%, but MZr10 and MZr15 decreased the compressive strength value. The reduction of compressive strength is thought to be due to the addition of filler that exceeds the limit, inhibiting the reaction between aluminosilicate and alkali activator to form geopolymers [18].


**Figure 5** shows morphology geopolymer samples with different amounts of nano-zirconia addition. Based on the XRD results in **Figure 2**, it is identified that the geopolymer samples are generally amorphous in shape, and there is unreacted metakaolin. The presence of unreacted metakaolin was due to the fast geopolymerization process. The unreacted metakaolin can cause structural defects so that it can reduce the compressive strength of geopolymer mortar [37,38]. The microstructure shown in **Figure 5** indicates the microcrack triggered by the presence of unreacted metakaolin, which prevents chemical reaction with alkali activator that leads to geopolymerization.

**Figure 6** shows how the main elements of the sample are distributed, namely Al, Si, and Zr for samples MZr05 (a) and MZr15 (b). Green represents Al, Si is blue, and Zr is red. Based on the EDX results, the distribution of nano-zirconia in matrix geopolymer is almost homogeneously distributed, although the existence of ZrO<sub>2</sub> piles of seen in some areas. Nevertheless, the ANOVA test's statistical tests showed that adding nano-zirconia as a filler in geopolymer composites had a significant effect with a P value of 0.0026 and R<sup>2</sup>= 0.934. Compared to the XRD pattern in **Figure 2** and the FTIR spectra in **Figure 3**, it does not show any new phases and bonds between Zr-O-Si. This indicates that there is no chemical interaction between nano-zirconia and geopolymer but only physical interaction. Nano-zirconia functions as filler in metakaolin-based geopolymer matrix that can

precipitate and penetrate between the generated 3D network polysialate structures [18]. The decrease in compressive strength in samples MZr10 and MZr15 indicates that the limit amount of nano-zirconia is 5g for 100g of metakaolin, where the excess filler can slacken the reaction of aluminosilicate and alkaline activator solution [7].



**Figure 5.** Microstructure of geopolymer sample, (a) Control, (b) MZr02, (c) MZr05, (d) MZr10, and (e) MZr15.

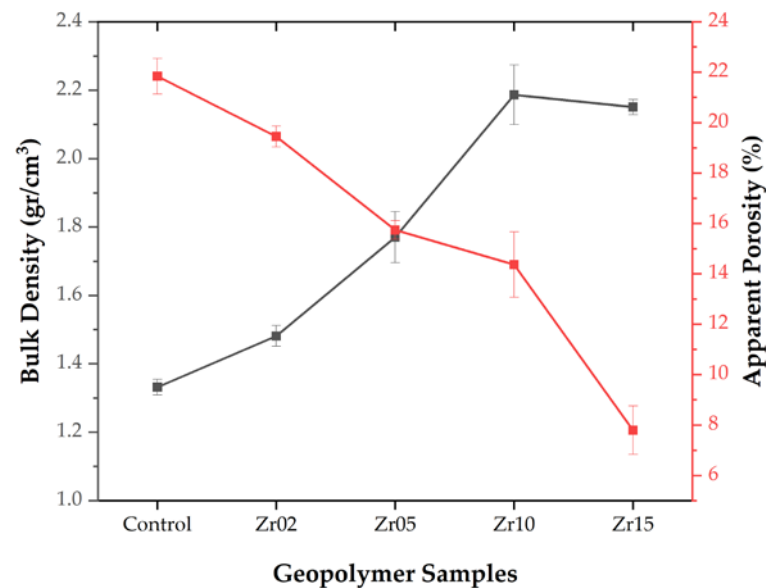


**Figure 6.** Scatter diagram of elements in geopolymer samples. (a) MZr05 and (b) MZr15

The value of bulk density was obtained using the Archimedes method and calculated by equation (1). The density of metakaolin is 2.62 gr/cm<sup>3</sup>, while nano-zirconia density of nano-zirconia is 5.88 gr/cm<sup>3</sup>. Therefore, the increase in density will be directly proportional to the rise in the amount of zirconia contained in the sample. The resulting density



value is 1.33 – 2.19 gr/cm<sup>3</sup> (**Figure 7**). This value is greater than that of geopolymer with the addition of zircon, which is between 1.72 – 1.81 gr/cm<sup>3</sup> [18].



**Figure 7.** Bulk Density and apparent porosity of geopolymer samples.

## 5. Conclusions

Geopolymer metakaolin-based material has been prepared with the addition of nano-zirconia. XRD data showed that increasing content of nano-zirconia is in line with increasing degree of crystallinity specimens. Nano-zirconia addition improves compressive strength until 58.7% for 5gr nano-zirconia in 100gr metakaolin. The FTIR and XRD data revealed that interaction with nano-zirconia in geopolymer systems is only physical interaction.

**Author Contributions:** Conceptualization and validation, MS, DMN, and SA; Methodology, MS, RMI, and SA; Investigation, MS, ANL, and HI; Resources, SA; Data curation, MS and RMI; writing—original draft preparation, MS, ANL, RMI; writing—review and editing, SA and DMN; visualization, HI; Supervision, SA; Project administration, ANL, and SA; Funding acquisition, MS and SA.

**Funding:** This research was funded by the Indonesia Ministry of Education with grant number 60/LL11/KM/2021.

**Acknowledgments:** The authors would like to thank Musyarofah for the XRD and FTIR data accusation at Kalimantan Institute of Technology.

**Conflicts of Interest:** The authors declare no conflict of interest.

## References

1. Rahjoo, M.; Goracci, G.; Martauz, P.; Rojas, E.; Dolado, J. Geopolymer Concrete Performance Study for High-Temperature Thermal Energy Storage (TES) Applications. *Sustainability* **2022**, *14*, 1937, doi:10.3390/su14031937.
2. Shoaie, P.; Ameri, F.; Karimzadeh, M.; Atabakhsh, E.; Zareei, S.A.; Behforouz, B. 20 - Difference between Geopolymers and Alkali-Activated Materials. In *Handbook of Sustainable Concrete and Industrial Waste Management*; Colangelo, F., Cioffi, R., Farina, I., Eds.; Woodhead Publishing Series in Civil and Structural Engineering; Woodhead Publishing, 2022; pp. 421–435 ISBN 978-0-12-821730-6.
3. Sotelo-Piña, C.; Martínez-Luévanos, A. Geopolymers: Past, Present, and Future of Low Carbon Footprint Eco-Materials. In *Handbook of Ecomaterials*; 2019; pp. 2765–2785.



4. Davidovits, J. Geopolymers: Inorganic Polymeric New Materials. *Journal of Thermal Analysis and Calorimetry* **1991**, *37*, 1633–1656, doi:10.1007/BF01912193.
5. Abdullah, M.M.A.B.; Ming, L.Y.; ChengYong, H.; Tahir, M.F.M. *Clay-Based Materials in Geopolymer Technology*; IntechOpen, 2018; ISBN 978-1-78984-154-1.
6. Poon, C.-S.; Azhar, S.; Anson, M.; Wong, Y.-L. Performance of Metakaolin Concrete at Elevated Temperatures. *Cement and Concrete Composites* **2003**, *25*, 83–89, doi:10.1016/S0958-9465(01)00061-0.
7. Amin, M.; Elsakhawy, Y.; Abu el-hassan, K.; Abdelsalam, B.A. Behavior Evaluation of Sustainable High Strength Geopolymer Concrete Based on Fly Ash, Metakaolin, and Slag. *Case Studies in Construction Materials* **2022**, *16*, e00976, doi:10.1016/j.cscm.2022.e00976.
8. Yavuz, E.; Kul Gul, N.I.; Kockal, N.U. Characterization of Class C and F Fly Ashes Based Geopolymers Incorporating Silica Fume. *Ceramics International* **2022**, doi:10.1016/j.ceramint.2022.07.163.
9. Allaoui, D.; Nadi, M.; Hattani, F.; Majdoubi, H.; Haddaji, Y.; Mansouri, S.; Oumam, M.; Hannache, H.; Manoun, B. Eco-Friendly Geopolymer Concrete Based on Metakaolin and Ceramics Sanitaryware Wastes. *Ceramics International* **2022**, doi:10.1016/j.ceramint.2022.08.068.
10. Shvarzman, A.; Kovler, K.; Grader, G.S.; Shter, G.E. The Effect of Dehydroxylation/Amorphization Degree on Pozzolanic Activity of Kaolinite. *Cement and Concrete Research* **2003**, *33*, 405–416, doi:10.1016/S0008-8846(02)00975-4.
11. Cheng, Y.; Xing, J.; Bu, C.; Zhang, J.; Piao, G.; Huang, Y.; Xie, H.; Wang, X. Dehydroxylation and Structural Distortion of Kaolinite as a High-Temperature Sorbent in the Furnace. *Minerals* **2019**, *9*, 587, doi:10.3390/min9100587.
12. Bich, Ch.; Ambroise, J.; Péra, J. Influence of Degree of Dehydroxylation on the Pozzolanic Activity of Metakaolin. *Applied Clay Science* **2009**, *44*, 194–200, doi:10.1016/j.clay.2009.01.014.
13. Vance, E.R.; Perera, D.S. 18 - Geopolymers for Nuclear Waste Immobilisation. In *Geopolymers*; Provis, J.L., van Deventer, J.S.J., Eds.; Woodhead Publishing Series in Civil and Structural Engineering; Woodhead Publishing, 2009; pp. 401–420 ISBN 978-1-84569-449-4.
14. Tanyildizi, H.; Ziada, M.; Uysal, M.; Doğruöz Güngör, N.; Coşkun, A. Comparison of Bacteria-Based Self-Healing Methods in Metakaolin Geopolymer Mortars. *Case Studies in Construction Materials* **2022**, *16*, e00895, doi:10.1016/j.cscm.2022.e00895.
15. Kuenzel, C.; Neville, T.P.; Donatello, S.; Vandeperre, L.; Boccaccini, A.R.; Cheeseman, C.R. Influence of Metakaolin Characteristics on the Mechanical Properties of Geopolymers. *Applied Clay Science* **2013**, *83–84*, 308–314, doi:10.1016/j.clay.2013.08.023.
16. Saukani, M.; Arief, S.; Syahrillah, G.R.F.; Hidayat, N. The Low Concentration of Sodium Hydroxide Influence on The Compressive Strength of Fly Ash/Natural Kaolin-Based Geopolymer. *IOP Conf. Ser.: Mater. Sci. Eng.* **2019**, *515*, 012063, doi:10.1088/1757-899X/515/1/012063.
17. Wang, X.; Zhang, C.; Zhu, H.; Wu, Q. Reaction Kinetics and Mechanical Properties of a Mineral-Micropowder/Metakaolin-Based Geopolymer. *Ceramics International* **2022**, *48*, 14173–14181, doi:10.1016/j.ceramint.2022.01.304.
18. Zawrah, M.F.; Farag, R.S.; Kohail, M.H. Improvement of Physical and Mechanical Properties of Geopolymer through Addition of Zircon. *Materials Chemistry and Physics* **2018**, *217*, 90–97, doi:10.1016/j.matchemphys.2018.06.024.
19. Rashad, A.M. Effect of Nanoparticles on the Properties of Geopolymer Materials. *Magazine of Concrete Research* **2019**, doi:10.1680/jmacr.18.00289.

20. Mohamed, H.; Deutou, J.G.N.; Kaze, C.R.; Beleuk à MOUNGAM, L.M.; Kamseu, E.; Chinje Melo, U.; Leonelli, C. Mechanical and Microstructural Properties of Geopolymer Mortars from Meta-Halloysite: Effect of Titanium Dioxide TiO<sub>2</sub> (Anatase and Rutile) Content. *SN Appl. Sci.* **2020**, *2*, 1573, doi:10.1007/s42452-020-03396-5.
21. Amritphale, S.S.; Bhardwaj, P.; Gupta, R. *Advanced Geopolymerization Technology*; IntechOpen, 2019; ISBN 978-1-78985-539-5.
22. Septawendar, R.; Sutardi, S.; Karsono, U.; Sofiyarningsih, N. A Low-Cost, Facile Method on Production of Nano Zirconia and Silica from Local Zircon in a Large Scale Using a Sodium Carbonate Sintering Technology. **2016**, *52*, 11.
23. Phair, J.W.; Van Deventer, J.S.J.; Smith, J.D. Interaction of Sodium Silicate with Zirconia and Its Consequences for Polysialation. *Colloids and Surfaces A: Physicochemical and Engineering Aspects* **2001**, *182*, 143–159, doi:10.1016/S0927-7757(00)00737-8.
24. Musyarofah; Lestari, N.D.; Nurlaila, R.; Muwwaqor, N.F.; Triwikantoro; Pratapa, S. Synthesis of High-Purity Zircon, Zirconia, and Silica Nanopowders from Local Zircon Sand. *Ceramics International* **2019**, *45*, 6639–6647, doi:10.1016/j.ceramint.2018.12.152.
25. Shee-Ween, O.; Cheng-Yong, H.; Yun-Ming, L.; Abdullah, M.M.A.B.; Li Ngee, H.; Chan, L.W.L.; Wan-En, O.; Jaya, N.A.; Yong-Sing, N. Cold-Pressed Fly Ash Geopolymers: Effect of Formulation on Mechanical and Morphological Characteristics. *Journal of Materials Research and Technology* **2021**, *15*, 3028–3046, doi:10.1016/j.jmrt.2021.09.084.
26. Gogtas, C.; Lopez, H.F.; Sobolev, K. Effect of Nano-YSZ and Nano-ZrO<sub>2</sub> Additions on the Strength and Toughness Behavior of Self-Flowing Alumina Castables. *Ceramics International* **2016**, *42*, 1847–1855, doi:10.1016/j.ceramint.2015.09.149.
27. Phair, J.W.; Van Deventer, J.S.J.; Smith, J.D. Mechanism of Polysialation in the Incorporation of Zirconia into Fly Ash-Based Geopolymers. *Ind. Eng. Chem. Res.* **2000**, *39*, 2925–2934, doi:10.1021/ie990929w.
28. Tchakoute Kouamo, H.; Elimbi, A.; Mbey, J.A.; Ngally Sabouang, C.J.; Njopwouo, D. The Effect of Adding Alumina-Oxide to Metakaolin and Volcanic Ash on Geopolymer Products: A Comparative Study. *Construction and Building Materials* **2012**, *35*, 960–969, doi:10.1016/j.conbuildmat.2012.04.023.
29. Routray, S.; Mohanty, R.; Swain, R.; Sahu, S.; Mishra, B.R. Preparation and Characterisation of Zirconia Nano-Materials Prepared From Zircon Minerals of Brahmagiri Coast. *J. Inst. Eng. India Ser. E* **2021**, *102*, 87–95, doi:10.1007/s40034-020-00201-1.
30. Albidah, A.; Alqarni, A.S.; Abbas, H.; Almusallam, T.; Al-Salloum, Y. Behavior of Metakaolin-Based Geopolymer Concrete at Ambient and Elevated Temperatures. *Construction and Building Materials* **2022**, *317*, 125910, doi:10.1016/j.conbuildmat.2021.125910.
31. Astutiningsih, S.; Tambun, D.; Zakiyuddin, A. Characterization and Comparison of Geopolymer Synthesized Using Metakaolin Bangka and Metastar as Precursors. *E3S Web of Conferences* **2018**, *67*, 03022, doi:10.1051/e3sconf/20186703022.
32. Li, M.; Luo, R.; Qin, L.; Liu, H.; Duan, P.; Jing, W.; Zhang, Z.; Liu, X. High Temperature Properties of Graphene Oxide Modified Metakaolin Based Geopolymer Paste. *Cement and Concrete Composites* **2022**, *125*, 104318, doi:10.1016/j.cemconcomp.2021.104318.
33. Feng, B.; Liu, J.; Chen, Y.; Tan, X.; Zhang, M.; Sun, Z. Properties and Microstructure of Self-Waterproof Metakaolin Geopolymer with Silane Coupling Agents. *Construction and Building Materials* **2022**, *342*, 128045, doi:10.1016/j.conbuildmat.2022.128045.

- 
34. Sun, K.; Peng, X.; Chu, S.H.; Wang, S.; Zeng, L.; Ji, G. Utilization of BOF Steel Slag Aggregate in Metakaolin-Based Geopolymer. *Construction and Building Materials* **2021**, doi:10.1016/j.conbuildmat.2021.124024.
  35. Korniejenko, K.; Frączek, E.; Pytlak, E.; Adamski, M. Mechanical Properties of Geopolymer Composites Reinforced with Natural Fibers. *Procedia Engineering* **2016**, *151*, 388–393, doi:10.1016/j.proeng.2016.07.395.
  36. Ozer, I.; Soyer-Uzun, S. Relations between the Structural Characteristics and Compressive Strength in Metakaolin Based Geopolymers with Different Molar Si/Al Ratios. *Ceramics International* **2015**, *41*, 10192–10198, doi:10.1016/j.ceramint.2015.04.125.
  37. Rocha, T. da S.; Dias, D.P.; França, F.C.C.; Guerra, R.R. de S.; Marques, L.R. da C. de O. Metakaolin-Based Geopolymer Mortars with Different Alkaline Activators (Na<sup>+</sup> and K<sup>+</sup>). *Construction and Building Materials* **2018**, *178*, 453–461, doi:10.1016/j.conbuildmat.2018.05.172.
  38. Zhang, F.; Zhang, L.; Liu, M.; Mu, C.; Liang, Y.N.; Hu, X. Role of Alkali Cation in Compressive Strength of Metakaolin Based Geopolymers. *Ceramics International* **2017**, *43*, 3811–3817, doi:10.1016/j.ceramint.2016.12.034.